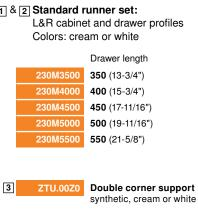
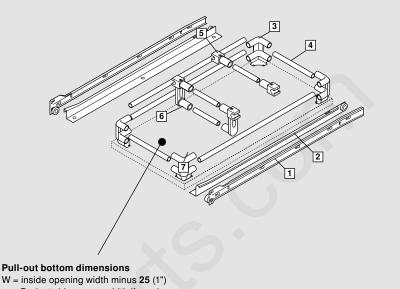
For interior pull-out tray organization

1 & 2 Standard runner set:







Deduct side spacer width if used L = drawer profile length

Assembly and installation specifications

synthetic, cream or white

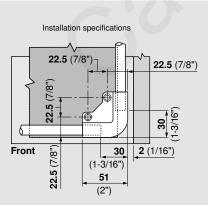
For pull-out surround assembly

The pull-out surround drilling gauge enables pre-boreing of the fixing positions for the corner supports.

Includes:

(3) special Ø2.5 drill bits (1) #2 Phillips, long screwdriver blade

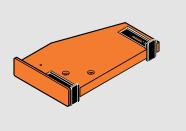
ZML.0010 Drilling gauge



Side gallery rail length = runner length minus 60 (2-3/8") Front and back gallery rail lengths = interior cabinet width minus 69 (2-11/16")

Attach with 606N or 606P screws





Double corner support specifications

